The School District of Osceola County Monthly Financial Report 03/31/2020



The School District of Osceola County	. [Fund Types							
Governmental Balance Sheet	Account								
For the Fiscal Year through 03/31/2020	Number	General	Debt Service	Capital Projects	School Nutrition	Other Federal	Health Insurance	Casualty Loss	Total
		1XX	2XX	3XX	41X	42X	711	712	
ASSETS									
Cash and Cash Equivalents	1110	76,296,085.72	1,351,473.12	126,790,181.52	4,406,697.03	0.00	10,860,068.82	535,943.04	220,240,449.25
Investments	1160	29,906,109.28	23,412,320.59	157,702,983.36	13,656,544.18	0.00	15,465.59	0.00	224,693,423.00
Taxes Receivable	1120	0.00	0.00	0.00	0.00	0.00	0.00	0.00	0.00
Accounts Receivable	1130	4,500.00	0.00	0.00	0.00	0.00	686.47	0.00	5,186.47
Interest Receivable	1170	0.00	0.00	0.00	0.00	0.00	0.00	0.00	0.00
Due from Reinsurer	1180	0.00	0.00	0.00	0.00	0.00	0.00	0.00	0.00
Deposits Receivable	1210	0.00	0.00	0.00	0.00	0.00	0.00	0.00	0.00
Due from Other Funds	1140	4,713,049.02	0.00	0.00	0.00	0.00	866,000.00	0.00	5,579,049.02
Due from Other Agencies	1220	276,722.12	0.00	7,906,399.00	75,000.00	5,236,037.12	0.00	0.00	13,494,158.24
Inventory	1150	2,393,121.86	0.00	0.00	763,956.34	0.00	0.00	0.00	3,157,078.20
Prepaid Items	1230	0.00	0.00	0.00	0.00	0.00	0.00	1,596,501.03	1,596,501.03
Capital Assets	1300	0.00	0.00	0.00	0.00	0.00	3,369,514.67	0.00	3,369,514.67
Total Assets		113,589,588.00	24,763,793.71	292,399,563.88	18,902,197.55	5,236,037.12	15,111,735.55	2,132,444.07	472,135,359.88
LIABILITIES AND FUND BALANCES									
LIABILITIES									
Salaries and Benefits Payable	2110	55,859.32	0.00	0.00	2,211.68	16,699.27	0.00	0.00	74,770.27
Payroll Deductions and Withholdings	2170	5,899,660.86	0.00	0.00	240,111.32	518,330.96	0.00	0.00	6,658,103.14
Accounts Payable	2120	303,528.04	0.00	0.00	0.00	0.00	0.00	0.00	303,528.04
Judgments Payable	2130	0.00	0.00	0.00	0.00	0.00	0.00	0.00	0.00
Construction Contracts Payable	2140	0.00	0.00	0.00	0.00	0.00	0.00	0.00	0.00
Construction Contracts Payable-Retained	2150	0.00	0.00	0.00	0.00	0.00	0.00	0.00	0.00
Matured Interest Payable	2190	0.00	0.00	0.00	0.00	0.00	0.00	0.00	0.00
Due to Fiscal Agent	2240	0.00	0.00	0.00	0.00	0.00	0.00	0.00	0.00
Sales Tax Payable	2260	642.20	0.00	0.00	0.00	0.00	0.00	0.00	642.20
Estimated Liability Self Insurance	2270	0.00	0.00	0.00	0.00	0.00	4,811,618.69	474,978.48	5,286,597.17
Accrued Interest Payable	2210	0.00	0.00	0.00	0.00	0.00	0.00	0.00	0.00
Deposits Payable	2220	0.00	0.00	0.00	0.00	0.00	0.00	0.00	0.00
Due to Other Agencies	2230	2,873,947.41	0.00	0.00	91,665.04	222,957.87	0.00	0.00	3,188,570.32
Due to Other Funds	2160	0.00	0.00	0.00	0.00	4,478,049.02	1,101,000.00	0.00	5,579,049.02
Deferred Revenue	2410	24,131.91	0.00	0.00	111,018.47	0.00	0.00	0.00	135,150.38
Total Liabilities		9,157,769.74	0.00	0.00	445,006.51	5,236,037.12	5,912,618.69	474,978.48	21,226,410.54
FUND BALANCES									
Total Fund Balances	2700	104,431,818.26	24,763,793.71	292,399,563.88	18,457,191.04	0.00	9,199,116.86	1,657,465.59	450,908,949.34
Total Liabilities and Fund Balances		113,589,588.00	24,763,793.71	292,399,563.88	18,902,197.55	5,236,037.12	15,111,735.55	2,132,444.07	472,135,359.88

		General Fund				
The School District of Osceola County						
Revenue & Expenditures - Budget And Actual	Account	Budgeted	Amounts	Actual	Percentage of	
For the Fiscal Year through 03/31/2020	Number	Original	Current	Amounts	Current Budget	
REVENUE		_				
Federal Direct	3100	480,933.00	614,138.40	401,635.38	65.40%	
Federal Through State	3200	2,500,000.00	2,602,715.00	808,163.59	31.05%	
State Sources	3300	381,120,390.00	368,683,952.00	281,322,240.92	76.30%	
Local Sources	3400	153,172,216.45		140,034,201.18	90.88%	
Total Revenues		537,273,539.45	525,980,232.13	422,566,241.07	80.34%	
EXPENDITURES						
Current:						
Instruction	5000	380,287,678.27	369,340,935.60	262,037,648.83	70.95%	
Pupil Personnel Services	6100	28,370,895.06	28,628,613.06	19,249,575.08	67.24%	
Instructional Media Services	6200	5,324,640.06	5,324,640.06	3,339,396.69	62.72%	
Instruction and Curriculum Development Services	6300	15,218,383.16	15,218,383.16	10,409,455.63	68.40%	
Instructional Staff Training Services	6400	6,625,922.47	6,625,922.47	4,734,122.53	71.45%	
Instruction Related Technology	6500	4,945,699.92	4,946,299.92	3,622,698.70	73.24%	
Board	7100	1,309,687.47	1,309,687.47	818,867.23	62.52%	
General Administration	7200	1,890,132.84	1,890,132.84	1,518,731.33	80.35%	
School Administration	7300	25,475,065.99	25,475,065.99	18,935,779.31	74.33%	
Facilities Acquisition and Construction	7400	5,692,138.42	5,692,138.42	4,039,881.10	70.97%	
Fiscal Services	7500	2,428,968.38	2,428,968.38	1,909,541.99	78.62%	
Food Services	7600	221,096.21	290,080.22	251,539.83	86.71%	
Central Services	7700	8,669,691.81	8,767,335.53	6,768,449.23	77.20%	
Pupil Transportation Services	7800	24,899,794.10	24,901,529.90	16,741,514.13	67.23%	
Operation of Plant	7900	39,123,883.37	39,142,631.37	24,789,676.50	63.33%	
Maintenance of Plant	8100	11,195,790.27	11,319,647.67	7,388,254.99	65.27%	
Administrative Tech Services	8200	6,061,528.75	6,117,916.71	4,830,631.83	78.96%	
Community Services	9100	6,542,832.84	6,495,076.30	2,766,460.18	42.59%	
Debt Service	9200	0.00	0.00	0.00		
Total Expenditures		574,283,829.39	563,915,005.07	394,152,225.11	69.90%	
Excess (Deficiency) of Revenues Over (Under) Expenditures		(37,010,289.94)	(37,934,772.94)	28,414,015.96		
OTHER FINANCING SOURCES (USES)						
Long-term Debt Proceeds, Sales of Capital Assets, & Loss Recoveries	3700	125,000.00	125,000.00	99,574.61		
Transfers In	3600	16,192,264.00	17,116,747.00	6,967,038.61		
Transfers Out	9700	0.00	0.00	0.00		
Total Other Financing Sources (Uses)		16,317,264.00	17,241,747.00	7,066,613.22		
Net Change in Fund Balances		(20,693,025.94)	(20,693,025.94)	35,480,629.18		
Fund Balances, Prior Year	2800	68,951,189.08	68,951,189.08	68,951,189.08		
Adjustment to Fund Balances	2891					
Fund Balances, Current Year	2700	48,258,163.14	48,258,163.14	104,431,818.26		

	Debt Service Fund					
The School District of Osceola County						
Revenue & Expenditures - Budget And Actual	Account	Budgeted Amounts		Actual	Percentage of	
For the Fiscal Year through 03/31/2020	Number	Original	Current	Amounts	Current Budget	
REVENUE						
Federal Direct	3100	2,186,919.00	2,186,919.00	2,206,885.50	100.91%	
Federal Through State	3200	0.00	0.00	0.00		
State Sources	3300	690,104.50	690,104.50	0.00	0.00%	
Local Sources	3400	1,036,580.50	1,036,580.50	2,193,538.37	211.61%	
Total Revenues		3,913,604.00	3,913,604.00	4,400,423.87	112.44%	
EXPENDITURES						
Current:						
Instruction	5000	0.00	0.00	0.00		
Pupil Personnel Services	6100	0.00	0.00	0.00		
Instructional Media Services	6200	0.00	0.00	0.00		
Instruction and Curriculum Development Services	6300	0.00	0.00	0.00		
Instructional Staff Training Services	6400	0.00	0.00	0.00		
Instruction Related Technology	6500	0.00	0.00	0.00		
Board	7100	0.00	0.00	0.00		
General Administration	7200	0.00	0.00	0.00		
School Administration	7300	0.00	0.00	0.00		
Facilities Acquisition and Construction	7400	0.00	0.00	0.00		
Fiscal Services	7500	0.00	0.00	0.00		
Food Services	7600	0.00	0.00	0.00		
Central Services	7700	0.00	0.00	0.00		
Pupil Transportation Services	7800	0.00	0.00	0.00		
Operation of Plant	7900	0.00	0.00	0.00		
Maintenance of Plant	8100	0.00	0.00	0.00		
Administrative Tech Services	8200	0.00	0.00	0.00		
Community Services	9100	0.00	0.00	0.00		
Debt Service	9200	31,381,072.27	31,381,072.27	12,203,488.25	38.89%	
Total Expenditures		31,381,072.27	31,381,072.27	12,203,488.25	38.89%	
Excess (Deficiency) of Revenues Over (Under) Expenditures		(27,467,468.27)	(27,467,468.27)	(7,803,064.38)		
OTHER FINANCING SOURCES (USES)						
Long-term Debt Proceeds, Sales of Capital Assets, & Loss Recoveries	3700	0.00	0.00	0.00		
Payment to Escrow Agent	9276	0.00	0.00	0.00		
Transfers In	3600	29,771,068.76	29,771,068.76	12,614,422.35		
Transfers Out	9700	0.00	0.00	0.00		
Total Other Financing Sources (Uses)		29,771,068.76	29,771,068.76	12,614,422.35		
Net Change in Fund Balances		2,303,600.49	2,303,600.49	4,811,357.97		
Fund Balances, Prior Year	2800	19,952,435.74	19,952,435.74	19,952,435.74		
Adjustment to Fund Balances	2891					
Fund Balances, Current Year	2700	22,256,036.23	22,256,036.23	24,763,793.71		

		Capital Projects Fund				
The School District of Osceola County						
Revenue & Expenditures - Budget And Actual	Account	Budgeted	Amounts	Actual	Percentage of	
For the Fiscal Year through 03/31/2020	Number	Original	Current	Amounts	Current Budget	
REVENUE						
Federal Direct	3100	0.00	0.00	0.00		
Federal Through State	3200	0.00	0.00	0.00		
State Sources	3300	7,474,530.00	8,399,013.00	5,577,121.78	66.40%	
Local Sources	3400	154,401,122.00	165,821,856.00	129,856,944.77	78.31%	
Total Revenues		161,875,652.00	174,220,869.00	135,434,066.55	77.74%	
EXPENDITURES						
Current:						
Instruction	5000	0.00	0.00	0.00		
Pupil Personnel Services	6100	0.00	0.00	0.00		
Instructional Media Services	6200	0.00	0.00	0.00		
Instruction and Curriculum Development Services	6300	0.00	0.00	0.00		
Instructional Staff Training Services	6400	0.00	0.00	0.00		
Instruction Related Technology	6500	0.00	0.00	0.00		
Board	7100	0.00	0.00	0.00		
General Administration	7200	0.00	0.00	0.00		
School Administration	7300	0.00	0.00	0.00		
Facilities Acquisition and Construction	7400	201,371,583.89	224,753,123.89	40,708,264.03	18.11%	
Fiscal Services	7500	0.00	0.00	0.00		
Food Services	7600	0.00	0.00	0.00		
Central Services	7700	0.00	0.00	0.00		
Pupil Transportation Services	7800	0.00	0.00	0.00		
Operation of Plant	7900	0.00	0.00	0.00		
Maintenance of Plant	8100	0.00	0.00	0.00		
Administrative Tech Services	8200	0.00	0.00	0.00		
Community Services	9100	0.00	0.00	0.00		
Debt Service	9200	0.00	0.00	0.00		
Total Expenditures		201,371,583.89	224,753,123.89	40,708,264.03	18.11%	
Excess (Deficiency) of Revenues Over (Under) Expenditures		(39,495,931.89)	(50,532,254.89)	94,725,802.52		
OTHER FINANCING SOURCES (USES)						
Long-term Debt Proceeds, Sales of Capital Assets, & Loss Recoveries	3700	0.00	0.00	12,410.00		
Transfers In	3600	0.00	0.00	0.00		
Transfers Out	9700	(45,963,332.76)	(46,887,815.76)	(19,581,460.96)		
Total Other Financing Sources (Uses)		(45,963,332.76)	(46,887,815.76)			
Net Change in Fund Balances		(85,459,264.65)	(97,420,070.65)			
Fund Balances, Prior Year	2800	217,242,812.32	217,242,812.32	217,242,812.32		
Adjustment to Fund Balances	2891					
Fund Balances, Current Year	2700	131,783,547.67	119,822,741.67	292,399,563.88		

		School Nutrition Services			
The School District of Osceola County					
Revenue & Expenditures - Budget And Actual	Account	Budgeted	Amounts	Actual	Percentage of
For the Fiscal Year through 03/31/2020	Number	Original	Current	Amounts	Current Budget
REVENUE					
Federal Direct	3100	0.00	0.00	0.00	
Federal Through State	3200	36,115,702.00	36,115,702.00	21,673,599.88	60.01%
State Sources	3300	478,000.00	478,000.00	489,858.00	102.48%
Local Sources	3400	1,649,600.00	1,649,600.00	3,112,003.69	188.65%
Total Revenues		38,243,302.00	38,243,302.00	25,275,461.57	66.09%
EXPENDITURES					
Current:					
Instruction	5000	0.00	0.00	0.00	
Pupil Personnel Services	6100	0.00	0.00	0.00	
Instructional Media Services	6200	0.00	0.00	0.00	
Instruction and Curriculum Development Services	6300	0.00	0.00	0.00	
Instructional Staff Training Services	6400	0.00	0.00	0.00	
Instruction Related Technology	6500	0.00	0.00	0.00	
Board	7100	0.00	0.00	0.00	
General Administration	7200	0.00	0.00	0.00	
School Administration	7300	0.00	0.00	0.00	
Facilities Acquisition and Construction	7400	0.00	0.00	0.00	
Fiscal Services	7500	0.00	0.00	0.00	
Food Services	7600	45,924,662.91	54,574,662.91	30,705,195.00	56.26%
Central Services	7700	0.00	0.00	0.00	
Pupil Transportation Services	7800	0.00	0.00	0.00	
Operation of Plant	7900	0.00	50,000.00	7,549.38	15.10%
Maintenance of Plant	8100	0.00	0.00	0.00	
Administrative Tech Services	8200	0.00	0.00	0.00	
Community Services	9100	0.00	0.00	0.00	
Debt Service	9200	0.00	0.00	0.00	
Total Expenditures		45,924,662.91	54,624,662.91	30,712,744.38	56.23%
Excess (Deficiency) of Revenues Over (Under) Expenditures		(7,681,360.91)	(16,381,360.91)	(5,437,282.81)	
OTHER FINANCING SOURCES (USES)					
Long-term Debt Proceeds, Sales of Capital Assets, & Loss Recoveries	3700	0.00	0.00	0.00	
Transfers In	3600	0.00	0.00	0.00	
Transfers Out	9700	0.00	0.00	0.00	
Total Other Financing Sources (Uses)		0.00	0.00	0.00	
Net Change in Fund Balances		(7,681,360.91)	(16,381,360.91)	(5,437,282.81)	
Fund Balances, Prior Year	2800	23,894,473.85	23,894,473.85	23,894,473.85	
Adjustment to Fund Balances	2891				
Fund Balances, Current Year	2700	16,213,112.94	7,513,112.94	18,457,191.04	

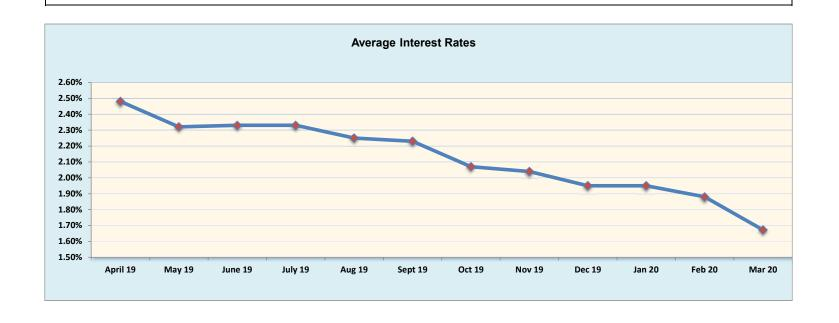
		Other Federal					
The School District of Osceola County							
Revenue & Expenditures - Budget And Actual	Account	Budgeted	Amounts	Actual	Percentage of		
For the Fiscal Year through 03/31/2020	Number	Original	Current	Amounts	Current Budget		
REVENUE		-					
Federal Direct	3100	5,661,470.43	6,064,524.14	2,311,297.40	38.11%		
Federal Through State	3200	55,619,421.75	59,279,514.74	29,455,016.56	49.69%		
State Sources	3300	0.00	0.00	0.00			
Local Sources	3400	0.00	0.00	0.00			
Total Revenues		61,280,892.18	65,344,038.88	31,766,313.96	48.61%		
EXPENDITURES							
Current:							
Instruction	5000	37,549,143.24	36,781,984.76	17,610,363.90	47.88%		
Pupil Personnel Services	6100	3,722,976.56	4,858,794.51	2,181,688.89	44.90%		
Instructional Media Services	6200	235,468.24	395,374.80	167,928.87	42.47%		
Instruction and Curriculum Development Services	6300	10,170,254.15	9,128,399.34	5,317,347.97	58.25%		
Instructional Staff Training Services	6400	6,308,059.41	9,420,322.98	3,919,236.42	41.60%		
Instruction Related Technology	6500	110,364.47	123,886.06	77,949.37	62.92%		
Board	7100	0.00	0.00	0.00			
General Administration	7200	1,027,349.96	1,834,613.67	1,111,527.86	60.59%		
School Administration	7300	47,723.17	61,043.63	6,174.15	10.11%		
Facilities Acquisition and Construction	7400	0.00	0.00	0.00			
Fiscal Services	7500	0.00	0.00	0.00			
Food Services	7600	0.00	5,382.52	0.00	0.00%		
Central Services	7700	476,692.61	596,131.24	387,452.20	64.99%		
Pupil Transportation Services	7800	156,650.94	358,016.41	144,308.83	40.31%		
Operation of Plant	7900	886.72	285,744.72	0.00	0.00%		
Maintenance of Plant	8100	45,066.09	52,939.73	30,254.49	57.15%		
Administrative Tech Services	8200	30,256.62	30,458.54	22,878.34	75.11%		
Community Services	9100	1,400,000.00	1,410,945.97	789,202.67	55.93%		
Debt Service	9200	0.00	0.00	0.00			
Total Expenditures		61,280,892.18	65,344,038.88	31,766,313.96	48.61%		
Excess (Deficiency) of Revenues Over (Under) Expenditures		0.00	0.00	0.00			
OTHER FINANCING SOURCES (USES)							
Long-term Debt Proceeds, Sales of Capital Assets, & Loss Recoveries	3700	0.00	0.00	0.00			
Transfers In	3600	0.00	0.00	0.00			
Transfers Out	9700	0.00	0.00	0.00			
Total Other Financing Sources (Uses)		0.00	0.00	0.00			
Net Change in Fund Balances		0.00	0.00	0.00			
Fund Balances, Prior Year	2800	0.00	0.00	0.00			
Adjustment to Fund Balances	2891						
Fund Balances, Current Year	2700	0.00	0.00	0.00			

		Health Insurance				
The School District of Osceola County						
Revenue & Expenditures - Budget And Actual	Account	Budgeted Amounts		Actual	Percentage of	
For the Fiscal Year through 03/31/2020	Number	Original	Current	Amounts	Current Budget	
REVENUE						
Federal Direct	3100	0.00	0.00	0.00		
Federal Through State	3200	0.00	0.00	0.00		
State Sources	3300	0.00	0.00	0.00		
Local Sources	3400	60,194,800.00	60,194,800.00	44,552,722.03	74.01%	
Total Revenues		60,194,800.00	60,194,800.00	44,552,722.03	74.01%	
EXPENDITURES						
Current:						
Instruction	5000	0.00	0.00	0.00		
Pupil Personnel Services	6100	0.00	0.00	0.00		
Instructional Media Services	6200	0.00	0.00	0.00		
Instruction and Curriculum Development Services	6300	0.00	0.00	0.00		
Instructional Staff Training Services	6400	0.00	0.00	0.00		
Instruction Related Technology	6500	0.00	0.00	0.00		
Board	7100	0.00	0.00	0.00		
General Administration	7200	0.00	0.00	0.00		
School Administration	7300	0.00	0.00	0.00		
Facilities Acquisition and Construction	7400	0.00	0.00	0.00		
Fiscal Services	7500	0.00	0.00	0.00		
Food Services	7600	0.00	0.00	0.00		
Central Services	7700	0.00	0.00	0.00		
Pupil Transportation Services	7800	0.00	0.00	0.00		
Operation of Plant	7900	0.00	0.00	0.00		
Maintenance of Plant	8100	0.00	0.00	0.00		
Administrative Tech Services	8200	0.00	0.00	0.00		
Community Services	9100	0.00	0.00	0.00		
Debt Service	9200	0.00	0.00	0.00		
Proprietary Expenses	9900	60,398,264.00	60,398,264.00	45,710,586.81	75.68%	
Total Expenditures		60,398,264.00	60,398,264.00	45,710,586.81	75.68%	
Excess (Deficiency) of Revenues Over (Under) Expenditures		(203,464.00)	(203,464.00)	(1,157,864.78)		
OTHER FINANCING SOURCES (USES)						
Long-term Debt Proceeds, Sales of Capital Assets, & Loss Recoveries	3700	0.00	0.00	0.00		
Transfers In	3600	0.00	0.00	0.00		
Transfers Out	9700	0.00	0.00	0.00		
Total Other Financing Sources (Uses)		0.00	0.00	0.00		
Change in Net Assets		(203,464.00)	(203,464.00)	(1,157,864.78)		
Net Assets, Prior Year	2800	10,356,981.64	10,356,981.64	10,356,981.64		
Adjustment to Net Assets	2891					
Net Assets, Current Year	2700	10,153,517.64	10,153,517.64	9.199.116.86		

		Casualty Loss				
The School District of Osceola County						
Revenue & Expenditures - Budget And Actual	Account	Budgeted Amounts		Actual	Percentage of	
For the Fiscal Year through 03/31/2020	Number	Original	Current	Amounts	Current Budget	
REVENUE						
Federal Direct	3100	0.00	0.00	0.00		
Federal Through State	3200	0.00	0.00	0.00		
State Sources	3300	0.00	0.00	0.00		
Local Sources	3400	4,940,971.00	4,940,971.00	1.55	0.00%	
Total Revenues		4,940,971.00	4,940,971.00	1.55	0.00%	
EXPENDITURES						
Current:						
Instruction	5000	0.00	0.00	0.00		
Pupil Personnel Services	6100	0.00	0.00	0.00		
Instructional Media Services	6200	0.00	0.00	0.00		
Instruction and Curriculum Development Services	6300	0.00	0.00	0.00		
Instructional Staff Training Services	6400	0.00	0.00	0.00		
Instruction Related Technology	6500	0.00	0.00	0.00		
Board	7100	0.00	0.00	0.00		
General Administration	7200	0.00	0.00	0.00		
School Administration	7300	0.00	0.00	0.00		
Facilities Acquisition and Construction	7400	0.00	0.00	0.00		
Fiscal Services	7500	0.00	0.00	0.00		
Food Services	7600	0.00	0.00	0.00		
Central Services	7700	0.00	0.00	0.00		
Pupil Transportation Services	7800	0.00	0.00	0.00		
Operation of Plant	7900	0.00	0.00	0.00		
Maintenance of Plant	8100	0.00	0.00	0.00		
Administrative Tech Services	8200	0.00	0.00	0.00		
Community Services	9100	0.00	0.00	0.00		
Debt Service	9200	0.00	0.00	0.00		
Proprietary Expenses	9900	4,915,971.00	4,915,971.00	2,907,213.99	59.14%	
Total Expenditures		4,915,971.00	4,915,971.00	2,907,213.99	59.14%	
Excess (Deficiency) of Revenues Over (Under) Expenditures		25,000.00	25,000.00	(2,907,212.44)		
OTHER FINANCING SOURCES (USES)						
Long-term Debt Proceeds, Sales of Capital Assets, & Loss Recoveries	3700	0.00	0.00	0.00		
Transfers In	3600	0.00	0.00	0.00		
Transfers Out	9700	0.00	0.00	0.00		
Total Other Financing Sources (Uses)		0.00	0.00	0.00		
Change in Net Assets		25,000.00	25,000.00	(2,907,212.44)		
Net Assets, Prior Year	2800	4,564,678.03	4,564,678.03	4,564,678.03		
Adjustment to Net Assets	2891					
Net Assets, Current Year	2700	4,589,678.03	4,589,678.03	1,657,465.59		

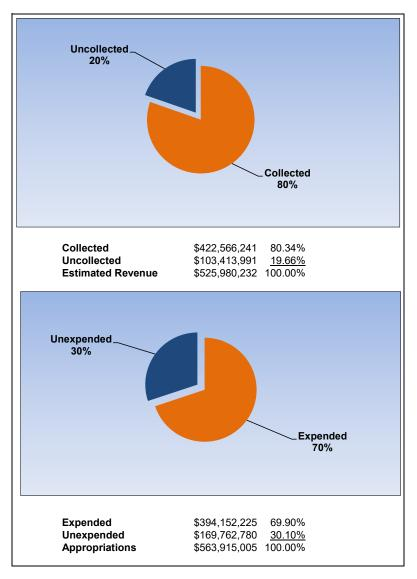
Investment Summary March 2020

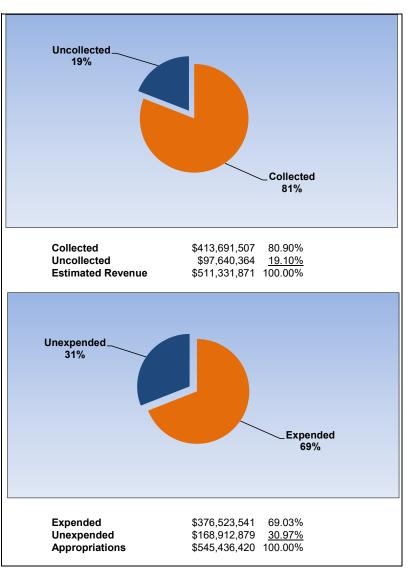
	Amount	Interest Rate	
Cash Equivalents:			ruio
State Board of Administration (SBA) Florida Prime	\$ 99,027,252		1.36%
Florida PALM	\$ 47,576,336		1.38%
Money Market	\$ 205,742		1.97%
Total Cash Equivalents		\$ 146,809,330	
Investments:			
Sinking Fund (QSCB)	\$ 23,342,150		1.91%
Investment - Surplus	\$ 151,096,864		1.97%
Investment-FIT	\$ 50,184,238		1.56%
SBE Debt Service (CO&DS) Fund	\$ 70,171		1.01%
Total Investments		\$ 224,693,423	
Total/Average - Cash Equivalents and Investments		\$ 371,502,753	1.67%



General Fund

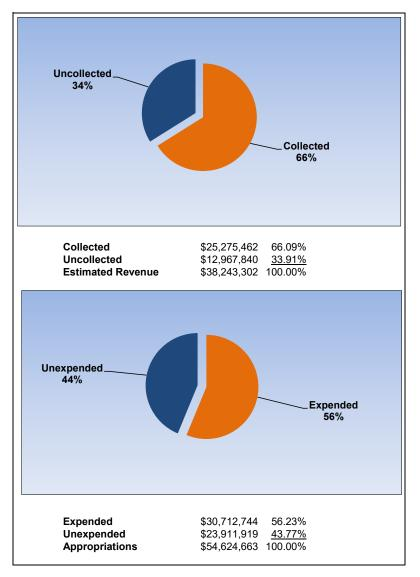
March 2020 March 2019

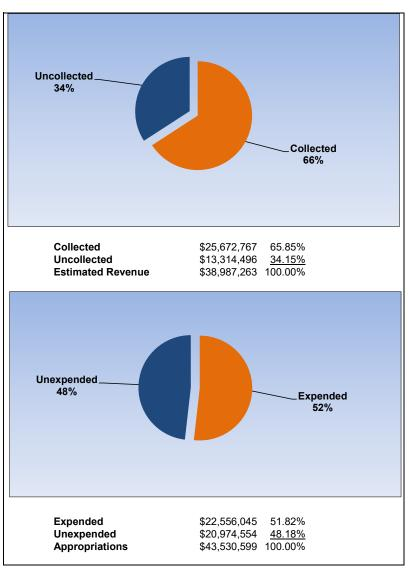




School Nutrition Services

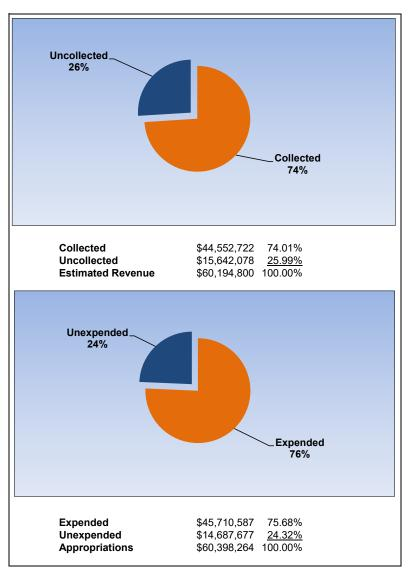
March 2020 March 2019

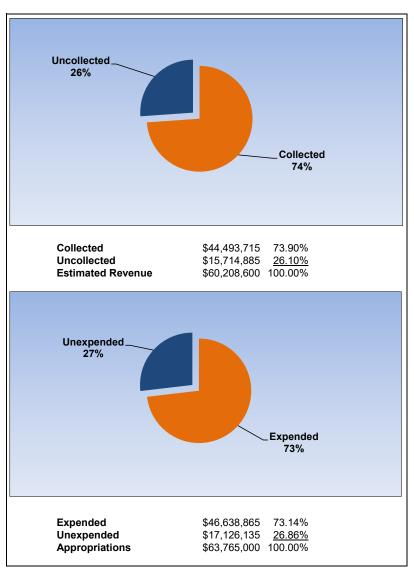




Health Insurance Fund

March 2020 March 2019





Property Casualty Loss Fund

March 2020 March 2019

